# INVEST

### INTERESTED IN SUPPORTING

### HOPE STUDENTS AND RECEIVING

# KIDS

### A STATE INCOME TAX CREDIT?

CHICAGO HOPE ACADEMY



**CHECKLIST** For the Donation Process

STEP #1 **Request Letter ID** 

**STEP #2** Activate Your Account

**12** STEP #3 Reserve your Tax Credit

**STEP #4 & 5** Select and Designate Funds

**16** STEP #6 Donate to HighSight

**FAQS** Filing Taxes & Claiming Credit



Q

### WHAT IS THE INVEST IN KIDS ACT?

Public Act 100-0465 created the Invest in Kids Act (35 ILCS40/1). This Act allows income tax credits for taxpayers who make authorized contributions to a Scholarship Granting Organization (SGO). The SGOs, in turn, provide scholarships for eligible Illinois students to attend qualified, non-public schools in Illinois.

# WHAT IS A SCHOLARSHIP GRANTING ORGANIZATION?

A Scholarship Granting Organization (SGO) is an independent 501(c)(3) non-profit organization whose primary aim is to give scholarships to students. Among SGO responsibilities are:

- Receiving donations from individuals and
- corporations; Receiving and processing scholarship applications from students/families; and
- Distributing scholarships to eligible students/families in accordance with the law.
- Determining whether students meet the income eligibility requirements to receive a scholarship and must distribute scholarships to eligible students on a first-come, first-served basis. SGOs must honor restrictions placed on donations from individuals, if any.

# HOW MUCH IS THE CREDIT WORTH AND HOW MUCH CAN INDIVIDUALS DONATE?

An individual or corporate donor will receive a 75% credit on their donation. This means that if a donor contributes \$10,000, they will receive a state tax credit of \$7,500. Donations by both individual and corporate donors are capped at \$1.33 million, i.e. a per-donor tax credit of \$1 million. Individual donors can direct their donations to a school or subset of schools of their choice. Corporate donors cannot designate funds. The credit is non-refundable, but can be carried forward for five years.

### HOW DOES THE DONATION PROCESS WORK?

Before reserving their tax credit, donors must first establish an account via **mytax.illinois.gov**. This may take up to 10 days. After creating an account, individual and corporate donors will be able to reserve tax credits.

Donors will then have 60 days to donate the amount reserved to a scholarship granting organization (SGO) of their choice. After donating, they will receive a certificate of receipt from the SGO and the Department of Revenue will be notified that a donation was made.

If a donation is not made, or is less than the reserved tax credit with The Department of Revenue, NO tax credit will be awarded. All unused tax credits will be put back into the program until the cap is hit.

Easy to follow steps:

- Step 1: Request a Letter ID at mytax.illinois.gov now
- Step 2: After receiving your Letter ID, please
- activate your account at mytax.illinois.gov
- Step 3: Reserve your tax credit as early as possible.
- Step 4: Select Empower as your Scholarship Granting
- Organization (SGO)
- Step 5: Designate Region 1 (Cook County)
- Step 6: After receiving your Contribution Authorization Certificate from IDOR, Contact Empower to make your donation.

### HOW DO I CHOOSE THE REGION FOR MY DONATION?

When reserving your tax credit on the Illinois Department of Revenue website, it is important that you choose the region in which Chicago Hope Academy is located, not the region of your home address. Chicago Hope Academy is located in Region 1.

After you have made your tax credit reservation, the "Contribution Authorization Certificate" issued to you will show the region you have chosen.

## WHEN SHOULD I MAKE THE APPROVED CONTRIBUTION TO THE SGO?

The Department will send you a CAC within three business days after its issuance. The CAC will be issued electronically to your MyTax Illinois account. You must make your contribution to the SGO within 60 days after the date of the issuance of the CAC. Be sure to provide a copy of the CAC to the SGO. Within 30 days of receiving your contribution, the SGO will issue you a Certificate of Receipt (COR) that you will need to retain in your books and records to support any income tax credit you take on your income tax return.

### **ARE THERE LIMITATIONS ON THE CREDIT?**

Yes. You cannot take a tax credit under this Act if you claimed any portion of this contribution as a federal income tax deduction.

### IF I DON'T USE ALL MY INCOME TAX CREDIT, CAN I GET A REFUND OR CAN I CARRY-FORWARD THE EXTRA AMOUNT NOT CLAIMED TO ANOTHER YEAR?

You cannot receive a refund for any unused tax credits. Any income tax credit amount that exceeds your tax liability for the year may be carried forward and applied to your tax liability in the subsequent five taxable years. Income tax credits are applied to the earliest year for which there is a tax liability. Credits cannot be carried back to a tax year prior to the issuance of the Contribution Authorization Certificate (CAC).

Please note: You must apply beginning in January of each year to be approved for a new Invest in Kids income tax credit. If you are claiming unused income tax credits from a prior year, approval for use of these credits is not required.

### CAN I GET A REFUND IF MY TAX CREDITS ARE MORE THAN MY TAX LIABILITY FOR THE YEAR?

No, but Invest in Kids tax credits may be carried-forward and applied to your tax liability in the subsequent five taxable years.

### CAN A TAXPAYER MAKE A TAX-CREDITED CONTRIBUTION TO A SCHOLARSHIP GRANTING ORGANIZATION FROM A DONOR ADVISED FUND?

Yes. However, the SGO must liquidate the stock or securities and issue a COR to the taxpayer within 30 days of the receipt of authorized contribution as required by Section 1000.500(c) for the net amount realized by the SGO from the sale of the stock or securities.

### CAN A TAX PAYER MAKE A TAX-CREDITED CONTRIBUTION TO A SCHOLARSHIP GRANTING ORGANIZATION FROM A DONOR ADVISED FUND?

No. A donor advised fund is a charitable giving vehicle administered by a public charity created to manage charitable donations on behalf of organizations or individuals. Payments to Scholarship Granting Organizations are not treated as charitable contributions for federal income tax purposes and therefore payments from a donor advised fund do not qualify for the tax credit. The payment of tax-credited scholarship donations to a Scholarship Granting Organization must come directly from the individual or corporate taxpayer.

### HOW MUCH OF MY DONATION GOES TO SCHOLARSHIPS?

95% of every tax credit scholarship donation goes directly to scholarship awards. The remaining 5% supports scholarship administration, support for parents, schools, & donors, and the SGO portal.

### HOW DO I CLAIM MY CREDIT WHEN FILING TAXES?

Please refer to Filing Taxes & Claiming Credits FAQ.

### HOW DO I GET HELP WITH THE DONATION PROCESS?

Contact Traci Melcher at tmelcher@chicagohopeacademy.org or 757-685-7241.

### A CHECKLIST FOR INVEST IN KIDS DONATION PROCESS

### Please visit

### www.chicagohopeacademy.org/donate to begin the process.



### Request

REQUEST A LETTER ID AT MYTAX.ILLINOIS.GOV NOW.



### Activate

AFTER RECEIVING YOUR LETTER ID. PLEASE ACTIVATE YOUR ACCOUNT AT MYTAX.ILLINOIS.GOV.



### Reserve

RESERVE YOUR TAX CREDIT AS EARLY AS POSSIBLE.



### Select

SELECT EMPOWER AS YOUR SCHOLARSHIP GRANTING ORGANIZATION (SGO).



### Designate

Donate

DESIGNATE REGION 1 (COOK COUNTY)



AFTER RECEIVING YOUR CONTRIBUTION AUTHORIZATION CERTIFICATE FROM IDOR, CONTACT EMPOWER TO MAKE YOUR DONATION.

### STEP 1: REQUEST LETTER ID

### **STEP 1: Log on to mytax.illinois.gov**

If you are already have an account, enter your username and password to verify.

If you do NOT have an account, click on the word "Individuals" (second rectangle from the left)



### STEP 2: Click on "Request a Letter ID"; the first link in the "Miscellaneous Section"

	INDIVIDUALS
if you already t	ave a MyTax Illinois account you may login here.
Non-login Return Filing	D Inquiries
File an original return (IL-1040)	Where's my refund?
Retrieve a saved or submitted Form IL-1040	Look up my Form 1099-G
	IL-PIN Inquiry
Payments	Miscellangous
Make an IL-1040, IL-1040-ES, or IL-505-I payment	Request a Letter ID
Look up my estimated / extension payments	File in one That return (Form ST-44)
	File a Cigarette Use Tax Return (Form RC-44)
	Re-print my Basset Card
	File a Liquor Control Commission complaint

STEP 3: Enter your Social Security Number and one of the following: an IL-PIN, Prior Year Adjusted Gross Income, IL Driver's License Number, or IL State Identification Number.

(MyTa)	Illinois	IDOR Home   IDES Home   Help +   Contact +   Privacy	Policy
E Menu	😭 Login » Individuals »	» Request	
		Submit	Cancel
		has changed since filing your return and has not been updated with the Department, you will not be able t for ID' option. If you want to file your IL-1040 using MyTax Illingis, you can file here.	lo create
a MyTax Illinoi Note: You wil 1. Social 3 2. Please	account using the "Request a Lette	has changed since tiling your return and has not been updated with the Department, you will not be able t ter ID* option. If you want to file your IL-1040 using MyTax Illinois, you can file here. e a MyTax Illinois account if you do not have a valid mailing address on file with us	to create

# STEP 4: Click "Submit" and enter and confirm your email address; then click "ok" to submit and receive your confirmation.

V MyTax Illinois	DBH Monte ( DES Monte ( Mage 1 ( Contract + ) Monta ( Molta)	MyTax Illinois	
E. Mitan . Indekan . Redukat		Thy laxitunois	
If Lafer & Report	and Several	E Menu ALogin > Individuals > Request > Confirmation	
and district. And the states if a base before the of cognitive states they be a state of the state of the states o	The Dependence for each of the set of the Dependence of the set of the dependence of the set of th	Confirmation Congratulations! You have submitted your Letter ID request. Please note that y Service in 7 to 10 days. Your confirmation number is 1.453.176.768 Submitted On: 1110/2017.3.3.69 PM Central Time) Recent Three IT Latter (D Recent)	OUT TEC
Submit this request to an advantage of the second s	AT and one and address is only first square Towney Comments	You many prior this page for your records. This confirmation screen will not be ac record of this request. If you have questions, please visit our website at fax.Illinois.gov or call us at 1 Printable Confirmation	

STEP 5: The Letter ID will be mailed to the address on your last year's tax return. You should receive it within 7-10 business days. STEP 1: Log on to mytax.illinois.gov and click on "Sign up Now" on the lower left.



### STEP 2: Select SSN and enter your Social Security Number and click submit; then click "yes" to begin activating your account

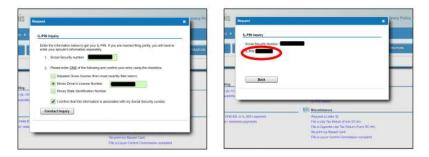
•Enter your Letter ID and either your Individual IL Pin or your Adjusted Gross Income (AGI). If you choose your IL PIN click on "Look up my IL PIN" and go to Step 3. If you choose your AGI go directly to Step 4.

Activation Summary		
least the improver E type and ward to	ne to avänale your WyTas fillenik account.	
Con		
20 STN		
THE Cases Advanced of		
100		
Utarek hunder	0	
Corres Brees C		
Are you bying to solively your Hylles in	neis account for Individual Income Tax?"	
8-		
(I) +=		
Please provide your Letter ID. The Le not have a letter IE, you cannot simp	the 10 years and se mount thank have have depend within the batt 90 plays. If you have request as this time, the time 'Request a letter 12' that are on Access as before in the set of the year.	ta dili 1. Mae
Provide 2018 of the following		
initial CPA (pp as no CPA)	Pror Yan Adjusted Drops Income	
	08 5.00	
Web Contact Information		
the limits	Chartilatt Roome	

### STEP 3: If you choose to look up your Individual IL PIN click on "Look up my IL PIN"

• Enter your Social Security Number and either your IL Driver's License or your Adjusted Gross Income

- · Click "Conduct Inquiry"
- · Copy your IL PIN and then click "Back"



# STEP 4: Enter Your Letter ID and your IL Pin and when the screen expands

### enter...

- · Your contact information
- · A username and password
- · A security question and answer
- · Confirmation of your email and password; and then click submit



STEP 5: Click "ok" when the next screen pop's up and you will receive a confirmation that your account was activated.

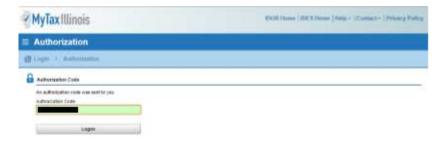


### STEP 3: RESERVE YOUR TAX CREDIT

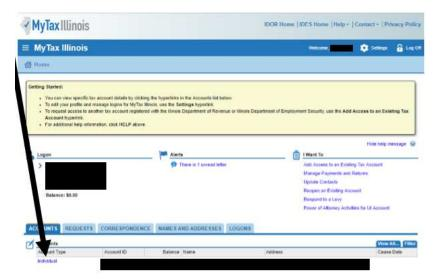
### STEP 1: Log into MyTax Illinois account for the first time using the username and password you used when you activated your account.

MyTax Illinois	DOR Her	ne (IDES Home (Help -	Contact + (Privacy Policy
≡ MyTax Illinois			
🛱 Login			
111100 MILITARIAS S	-	PIA	STREEMANDER.
Requests subrolled Horseyh MyTex Herons ofter the stone of locate	195/18 may not be proc	ninned and updated in the syst	en velk 15/6/18.
Quick Links (No toph needen)			
Start your IL-1040			
Make an Individual Income Tax payment	100		
Retsleve a return, application, or payment		-	
Login to MyTax Illinois		Contraction of	2
Usenare	RETEN	200	- THE OWNER
Parenter Canada		6.46	
Not sinsarily signed up?	1		
Sign up Now! Log Im			

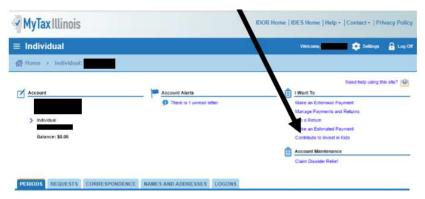
STEP 2: Enter the authorization code provided in the email you received with the subject line "Authorization code for MyTax Illinois" and click "Logon."



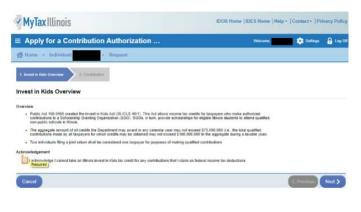
### STEP 3: Click on your account.



## STEP 4: Under "I want to" click on "Contribute to Invest in Kids."



### STEP 5: Check the Acknowledgement box and click "Next."



### STEP 4 & 5: SELECT HIGHSIGHT & DESIGNATE REGION 1

### **STEP 1: Under "Contribution Details"**

- Choose Region 1 (Cook County) where your funds will be designated.
- Choose Empower as your Scholarship Granting Organization.
- Enter your contribution pledge and confirm amount. Your pledge should be made for your full donation amount. The state will calculate your tax credit.
- Click "Submit" when finished.

MyTax Illinois		IDOR Ho	me   IDES Home   Help +	Contact -   Pri	wacy Policy
Apply for a Contrib	oution Authorization		Welcome,	🔅 Settings	🔒 Log Of
📸 Home 🔸 Individual:	<ul> <li>Request</li> </ul>				
1. Invest in Kids Overview	Contributions				
Contribution					
Name and Address					
Contribution Details	8				
Choose a Region	Pagiated	Begion Map 10			
Choose a Scholacship Granting Organization	1	Hegstred )			
Contribution Pledge	Required	1			
Confirm Amount	Pengaland				
Note: We reserve the right in reduce	e your contribution amount if the region's limit for	fax credity has been reached.			
T authorize the Department of S	Revenue to provide my full name and email addre	ee (liefed below) to the SGO			
Email	0				
Carricel			(	C Previous	Submit

STEP 2: The Illinois Department of Revenue will contact you with instructions to log back into your account or wait 5 minutes and click on the "Correspondence" tab to see if your Invest in Kids Contribution Authorization Certificate (CAC) is available.

MyTax Illinois		IDOR Home   IDES Home   Help +   Contact +   Privacy Polic
≡ Individual		Welcome: ModebOQJ 🧕 Settings 🔒 Log C
💏 Homa 🔸 Individual: P99798673		
Account	Account Alerta	Need help using this site?
MERCEDES ROBE	There is 1 unread letter	Make an Extension Payment Manage Payments and Returns
> Individual P99758873		File a Return
Balance: \$0.00	1	Make an Estimated Payment Contribute to Invest in Rids
	/	Account Maintenance
		Claim Disaster Relief

### STEP 3: Download and save a copy of your CAC.

Invest in Kids Contribution Authorization Certificate







### **Contribution Authorization Certificate Application Status**

Your application for a Contribution Authorization Certificate for the Invest in Kids program for tax year 2018 has been approved.

Attached is your Contribution Authorization Certificate. You must provide a copy of this certificate to the Scholarship Granting Organization when you make your contribution.

#### CONTRIBUTION AUTHORIZATION CERTIFICATE

Taxpayer: Certificate No:		
Scholarship Granting Org. Account ID:	inization: EMPOWER ILLINOIS	
Region 3 - North Central C For Tax Year: 2018	ounties	
Date Certificate Issued	Contribution Due Date	Authorized Contribution Amount
11/27/2018	1/26/2019	
to		Contribution Authorization Certificate zation when you make your contribution.
cla	m any portion of this contribution	against your Illinois income tax if you as a federal income tax deduction on you some tax return

### STEP 6: CONTACT HIGHSIGHT TO MAKE YOUR DONATION.

### STEP 1: After receiving your Contribution Authorization Certificate from IDOR, send your check to Empower to make your donation.

Mail-In Donation:

Please use the form labeled "Mail-In Donation Payment Option" to make your donation payment by check.

Donate Online: https://donations.empowerillinois.org/donations

Questions: If you need any assistance with this process or have questions, please call 309.644.4524 or email donors@empowerinninois.org.

# WHAT TAX DOCUMENT WILL I NEED TO CLAIM MY TAX CREDIT?

In order to file and claim your 2019 Invest in Kids Tax Credit, you will need to submit IL 2018 Schedule 1299-C.

### HOW DO I COMPLETE THE REQUIRED TAX FORM?

Enter the information in Lines 21-41 on the IL Schedule 1299-C form as follows:

- $\cdot$  Column A: Years Left to Carry  $\rightarrow$  5
- $\cdot$  Column B: Credit Code  $\rightarrow$  5660 Invest in Kids
- · Column C: IL Tax Year Credit Earned  $\rightarrow$  2019
- $\cdot$  Column D: Identifying Number  $\rightarrow$  Enter the certificate number from your Invest
- in Kids Certificate of Receipt.
- $\cdot$  Column E: Credit Earned or Carried  $\rightarrow$  Enter your tax credit amount. (This number
- equals to 75% of your donation to Empower Illinois)
- · Column G: Total Credit  $\rightarrow$  Enter credit amount again.
- $\cdot$  Column I: Credit Applied  $\rightarrow$  Enter the total credit you will be applying to the 2018 tax year.

· Column J: Credit Carried Forward  $\rightarrow$  Enter credit amount you will be carrying over into 2019 or beyond.

### WHERE CAN I FIND MY CERTIFICATE OF RECEIPT?

- · Log into your MyTax Illinois account.
- · Click "Correspondence."
- · Click "View Letters" in the Unread Letters column.
- · Select "Invest in Kids Certificate of Receipt."

### WHAT WILL MY TAX CREDIT BE?

You will receive a 75% credit on your donation. This means that if you contributed \$1,000 you will receive a state tax credit of \$750. Donations both by individual and corporate donors are capped at \$1.33 million, i.e. a per-donor tax credit of \$1 million.

### CAN I RECEIVE MY CREDIT WITH TURBO TAX?

Yes!

Follow these steps below.

 $\cdot$  Fill out the 'My Info' Tab with general information.

- o Name
- o Birthday
- o State(s) of Residence

Be sure to mark Illinois & any additional state lived or operated in

· If preparing federal return, complete Federal

tab before moving on to State.

o You can claim this donation as a federal income tax deduction; however, if you choose to do so, you will not be able to claim as an Illinois tax credit.

· Navigate to the 'State' Tab on the left

o Turbo Tax will pull all relevant information provided in the 'My Info' and 'Federal' tabs to the 'State' tab.

o Provide Income Information

o Illinois Income Credits and Taxes

'Invest in Kids'  $\rightarrow$  'Yes'  $\rightarrow$  Add another certificate

Preparers will need the SGO number and amount

o Review IL 1040 filing to ensure the credit generated on the IL 1299-C flowed through to IL 1040 Line 17

### CAN I RECEIVE MY CREDIT WITH H&R BLOCK?

While you are able to add the credit amount, the required Form 1299-C is unavailable for completion in the H&R Block Software. TO complete the Form 1299-C to attach to the IL 1040 visit the Illinois DOR website to download the IL 2019 Schedule 1299-C. Next, use the information in question two to complete the form.

### CAN I DONATE AND CLAIM A CREDIT AGAIN IN 2020?

Yes! We encourage you to be a donor for the 2020 tax year, as well. If you are a returning donor, you already have one step in the process completed. If you created an Illinois Department of Revenue (IDOR) login in 2019, you can reuse that same login in 2020. Then, you only need to reserve your Contribution Authorization Certificate (CAC) with the IDOR before you make your donation to Chicago Hope Academy.

# THANK

FOR BEING A PART

YOU

OF THE IMPACT!